

Consona N9

Diagnostic Ultrasound System

Concrete to Resonate

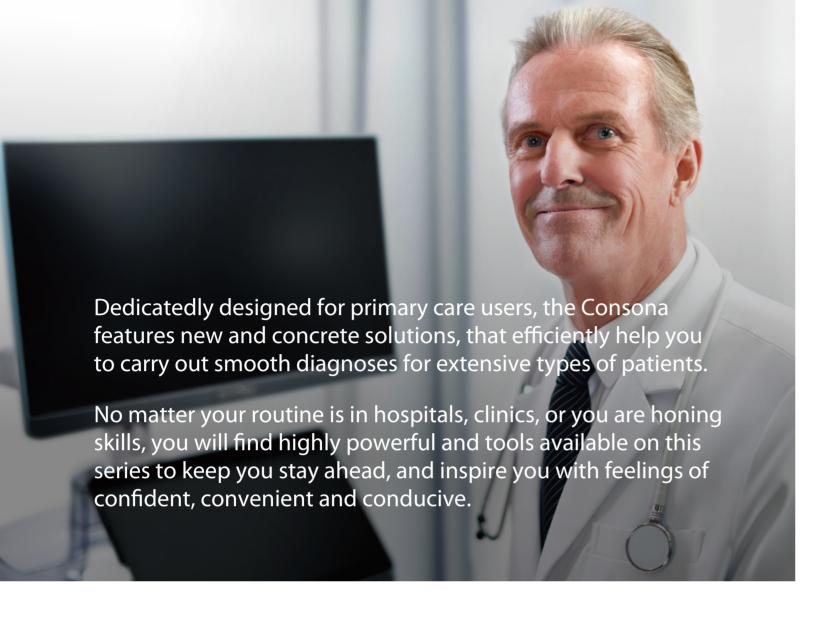












Confident

Excellent Image Platform

The ZST+ platform is an extraordinary innovation, representing an ultrasound evolution. Transforming ultrasound metrics from conventional beam-forming to channel data based processing. It delivers exceptional image quality for infinite imaging solutions with non-stop improvements.



Transducer Family

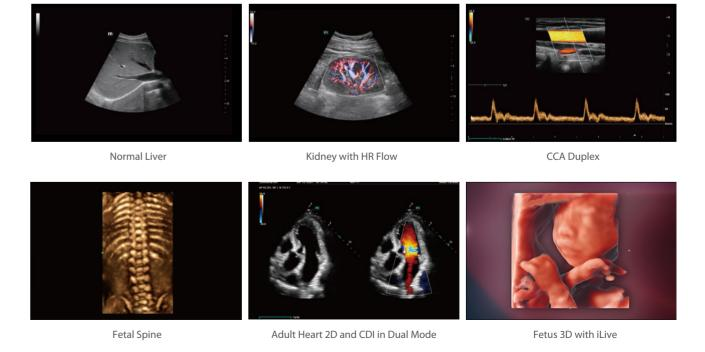


- Single-Crystal transducers provide deeper penetration with details
- ComboWave transducers enhance imaging sensitivity
- Designed for comfortable gripping
- Wide clinical application coverage, supports more clinical scenarios

Outstanding Technologies

PSH	iClear	NTE	STE/STQ	iBeam
HD-Scope	Glazing flow	HR Flow	UMW ⁺ Contract Imaging	

Image Gallery





Comprehensive Clinical Solution

Dedicated to deliver more substantial value in each specific application scenario

General Imaging Solution

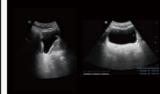
Smart tools for smooth diagnosis



iTouch⁺ Real-time dynamic image optimization



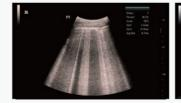
Smart HRI
Automatic recognition of liver
and renal cortex and
brightness ratio calculation



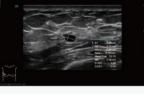
Smart Bladder
Automatic measurement
of three diameters and bladder
volume calculation



Smart Hip
Automatic a/β angles
measurement of hip joint for
Graf classification



Smart B-line
Automatic and rapid assessment
of pulmonary edema



Smart Calc

Automatic trace, measurement and calculation tool



Smart Breast BI-RADS analysis and efficient workflow



Smart Thyroid
TI-RADS analysis and
efficient workflow

Women Health Solution

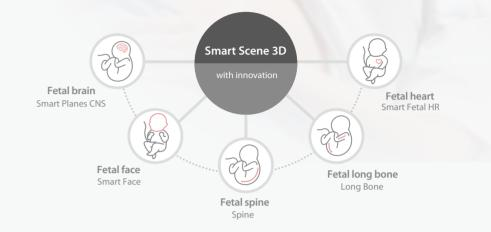
Full-stack smartness solution based on Smart Scene 3D

Smart Scene 3D

Full-stack smartness obstetric solution empowered by ZST⁺



Smart Face
Automatic removal of occlusions
over fetal face with one click





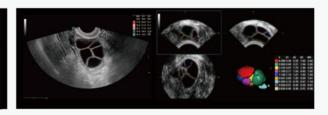
Smart OB

Automatic measurement of fetal biometrics



Smart Planes CNS

Automatic recognition and measurement of fetal central nervous system



Smart FLC 2D / 3D

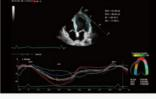
Automatic follicle counting and measurement in 2D/3D mode

Cardiovascular Solution

Effective cardiovascular evaluation



AutoEF
Automatic measurement of
Ejection Fraction by
diastole/systole frames

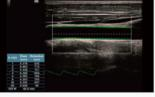


TTQA

Myocardial synchronization evaluation with quantitative analysis




RIMT
RF-data based real-time
IMT measurement



R-VQS Vascular hardness coefficient & Pulse wave velocity (PWV)

Ergonomic Design

Boosts the daily work efficiency. Exquisite machine design brings users better operating experience



Conducive

Inspires the growth by every progressive step

Shortened learning curve with effective professional improvement

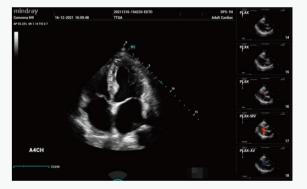
iScanHelper

A scanning tool to practice skills by following the guidance step by step



iWorks

A standardized protocol, scanning step by step without plane omission



Smart Vue

Automatic recognition on standard plane, and restore the standard plane automatically



